

Computer Systems and Networks

ECPE 170 – University of the Pacific

Memory Hierarchy (Performance Optimization)

Lab Schedule

Activities

- **7** Today
 - Background discussion
 - Lab 8 PerformanceOptimization (Memory)
 - **7** Lab 8
- Thursday
 - 7 Lab 8
- Next Week
 - Zab 9 Endianness

Assignments Due

- **7** Tonight
 - **7** Lab 7 due by 11:59pm
- **Tues Nov 5**th
 - **7** Lab 8 due by 11:59pm

Memory Hierarchy

Memory Hierarchy

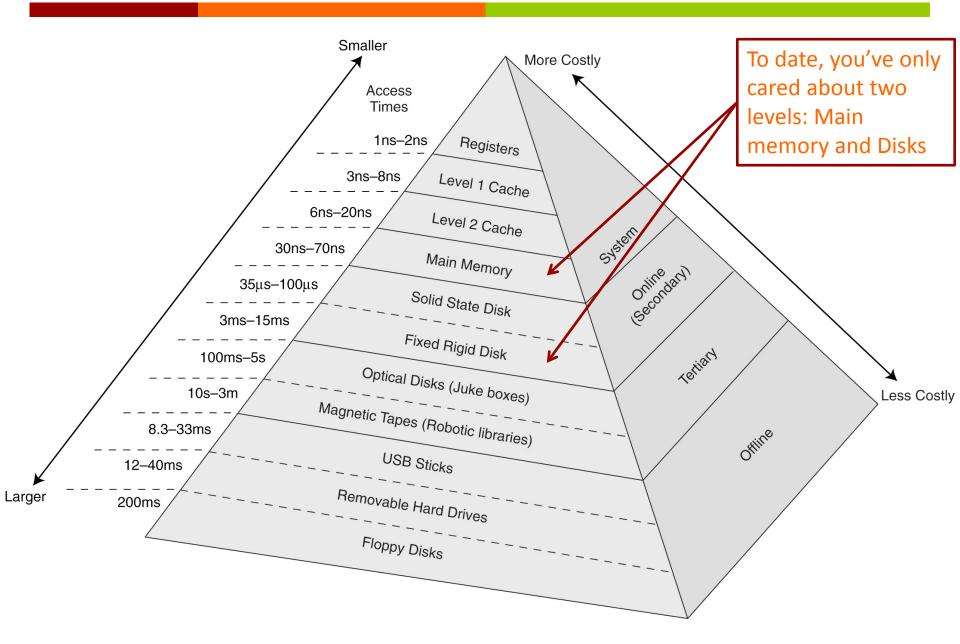
Goal as system designers:

Fast Performance and Low Cost

Tradeoff: Faster memory is *more expensive* than slower memory

Memory Hierarchy

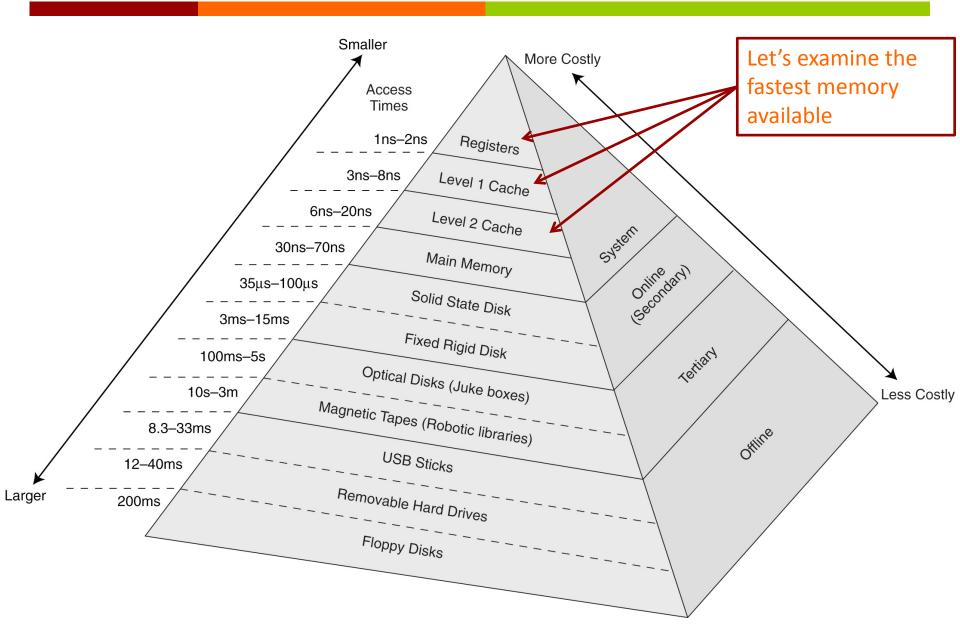
- To provide the best performance at the lowest cost, memory is organized in a hierarchical fashion
 - **Small, fast** storage elements are kept in the CPU
 - Larger, slower main memory are outside the CPU (and accessed by a data bus)
 - Largest, slowest, permanent storage (disks, etc...) is even further from the CPU



6

Memory Hierarchy – Registers and Cache

7



Memory Hierarchy – Registers

- Storage locations available on the processor itself
- Manually managed by the assembly programmer or compiler
- You'll become intimately familiar with registers when we do MIPS assembly programming

Memory Hierarchy – Caches

What is a cache?

- Speed up memory accesses by storing <u>recently used</u> data closer to the CPU
- Closer than main memory on the CPU itself!
- Although cache is much smaller than main memory, its access time is much faster!
- Cache is automatically managed by the hardware memory system
 - Clever programmers can help the hardware use the cache more effectively

Memory Hierarchy – Caches

How does the cache work?

- Not going to discuss how caches work internally
 - If you want to learn that, take ECPE 173!
- This class is focused on what does the programmer need to know about the underlying system

Memory Hierarchy – Access

CPU wishes to read data (needed for an instruction)

- 1. Does the instruction say it is in a register or memory?
 - ↗ If register, go get it!
- 2. If in memory, send request to nearest memory (the cache)
- 3. If not in cache, send request to main memory
- 4. If not in main memory, send request to "archived" memory (the disk)

(Cache) Hits versus Misses

Hit

When data is found at a given memory level (e.g. a cache)

Miss

When data is **not** found at a given memory level (e.g. a cache)

You want to write programs that produce a lot of <u>hits</u>, not misses!

Memory Hierarchy – Cache

- Once the data is located and delivered to the CPU, it will also be saved into cache memory for future access
 - We often save more than just the specific byte(s) requested
 - Typical: Neighboring 64 bytes (called the cache line size)

Cache Locality

Principle of Locality

Once a data element is accessed, it is likely that a nearby data element (or even the same element) will be needed soon

Cache Locality

- Temporal locality Recently-accessed data elements tend to be accessed again
 - Imagine a loop counter...
- Spatial locality Accesses tend to cluster in memory
 - Imagine scanning through all elements in an array, or running several sequential instructions in a program

Programs with good locality run faster than programs with poor locality

A program that randomly accesses memory addresses (but never repeats) will gain <u>no benefit</u> from a cache

Recap – Cache

Which is bigger – a cache or main memory?

7 Main memory

Which is faster to access – the cache or main memory?

- Cache It is smaller (which is faster to search) and closer to the processor (signals take less time to propagate to/from the cache)
- Why do we add a cache between the processor and main memory?
 - Performance hopefully frequently-accessed data will be in the faster cache (so we don't have to access slower main memory)

Recap – Cache

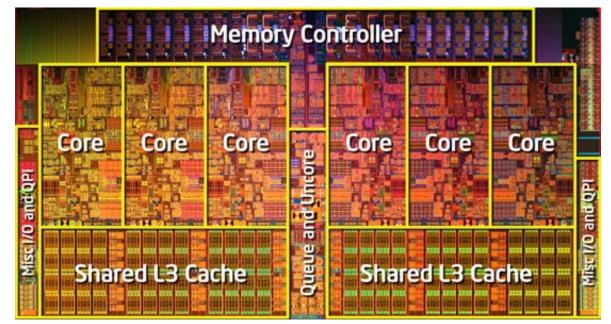
- Which is manually controlled a cache or a register?
 - Registers are manually controlled by the assembly language program (or the compiler)
 - Cache is automatically controlled by hardware
- Suppose a program wishes to read from a particular memory address. Which is searched first – the cache or main memory?
 - Search the cache first otherwise, there's no performance gain

Recap – Cache

- Suppose there is a cache miss (data not found) 7 during a 1 byte memory read operation. How much data is loaded into the cache?
 - Trick question we always load data into the cache 7 1 "line" at a time.
 - Cache line size varies 64 bytes on a Core i7 7 processor

Cache Example – Intel Core i7 980x

- 6 core processor with a sophisticated multi-level cache hierarchy
- 3.5GHz, 1.17 billion transistors (!!!)



Cache Example – Intel Core i7 980x

- Each processor core has its own a L1 and L2 cache
 - **3** 32kB Level 1 (L1) data cache
 - **3** 32kB Level 1 (L1) instruction cache
 - **7** 256kB Level 2 (L2) cache (both instruction and data)
- The entire chip (all 6 cores) share a single 12MB Level 3 (L3) cache

Cache Example – Intel Core i7 980x

- Access time? (Measured in 3.5GHz clock cycles)
 - **4** cycles to access L1 cache
 - **9**-10 cycles to access L2 cache
 - **7** 30-40 cycles to access L3 cache
- Smaller caches are faster to search
 - And can also fit closer to the processor core
- Larger caches are slower to search
 - Plus we have to place them further away

Caching is Ubiquitous!

Many types of "cache" in computer science, with different meanings

Туре	What Cached	Where Cached	Managed By
TLB	Address Translation (Virtual->Physical Memory Address)	On-chip TLB	Hardware MMU (Memory Management Unit)
Buffer cache	Parts of files on disk	Main memory	Operating Systems
Disk cache	Disk sectors	Disk controller	Controller firmware
Browser cache	Web pages	Local Disk	Web browser

Memory Hierarchy – Virtual Memory

Computer Systems and Networks

7

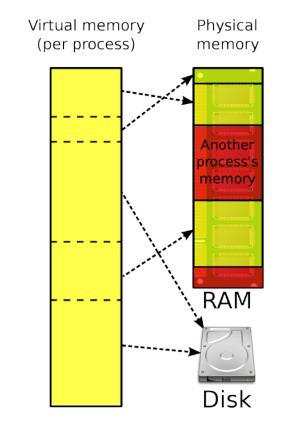
26

Virtual Memory

Virtual Memory is a **BIG LIE**!

- We lie to your application and tell it that the system is simple:
 - Physical memory is infinite! (or at least huge)
 - You can access all of physical memory
 - Your program starts at memory address zero
 - Your memory address is contiguous and in-order
 - Your memory is *only RAM* (main memory)

What the System Really Does



Why use Virtual Memory?

- We want to run multiple programs on the computer concurrently (multitasking)
 - Each program needs its own separate memory region, so physical resources must be divided
 - The amount of memory each program takes could vary dynamically over time (and the user could run a different mix of apps at once)
- We want to use multiple types of storage (main memory, disk) to increase performance and capacity
- We don't want the programmer to worry about this
 - **7** Make the processor architect handle these details

Pages and Virtual Memory

- Main memory is divided into pages for virtual memory
 - Pages size = 4kB
 - Data is moved between main memory and disk at a page granularity
 - i.e. like the cache, we don't move single bytes around, but rather big groups of bytes

Pages and Virtual Memory

- Main memory and virtual memory are divided into equal sized pages
- The entire address space required by a process need not be in memory at once
 - Some pages can be on disk
 - Push the unneeded parts out to slow disk
 - Other pages can be in main memory
 - Keep the frequently accessed pages in faster main memory
- The pages allocated to a process do not need to be stored contiguously-- either on disk or in memory

Virtual Memory Terms

- Physical address the actual memory address in the real main memory
- Virtual address the memory address that is seen in your program
 - Special hardware/software translates virtual addresses into physical addresses!
- Page faults a program accesses a virtual address that is not currently resident in main memory (at a physical address)
 - The data must be loaded from disk!
- Pagefile The file on disk that holds memory pages
 - Usually twice the size of main memory

Cache Memory vs Virtual Memory

オ Goal of cache memory

7 Faster memory access speed (**performance**)

オ Goal of virtual memory

- Increase memory capacity without actually adding more main memory
 - Data is written to disk
 - ↗ If done carefully, this can improve performance
 - ↗ If overused, performance suffers greatly!
- Increase system flexibility when running multiple user programs (as previously discussed)

Memory Hierarchy – Magnetic Disks

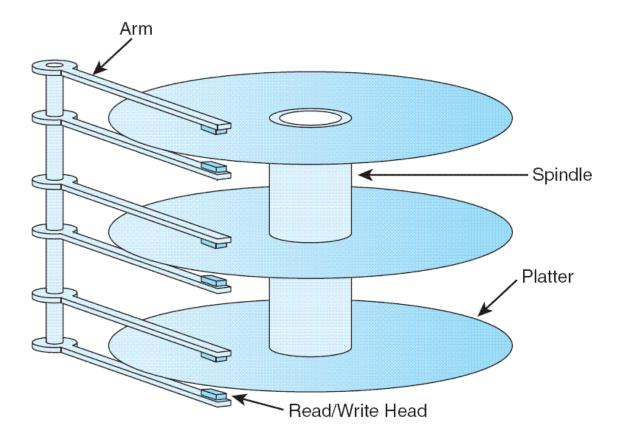
Computer Systems and Networks

7

33

Magnetic Disk Technology

- Hard disk platters are mounted on spindles
- Read/write heads are mounted on a comb that swings radially to read the disk
 - All heads move together!



Magnetic Disk Technology

- There are a number of *electromechanical* properties of hard disk drives that determine how fast its data can be accessed
- Seek time time that it takes for a disk arm to move into position over the desired cylinder
- Rotational delay time that it takes for the desired sector to move into position beneath the read/write head
- Seek time + rotational delay = access time

How Big Will Hard Drives Get?

- Advances in technology have defied all efforts to define the ultimate upper limit for magnetic disk storage
 - In the 1970s, the upper limit was thought to be around 2Mb/in²
- As data densities increase, bit cells consist of proportionately fewer magnetic grains
 - There is a point at which there are too few grains to hold a value, and a 1 might spontaneously change to a 0, or vice versa
 - **7** This point is called the **superparamagnetic limit**

How Big Will Hard Drives Get?

When will the limit be reached?

- In 2006, the limit was thought to lie between 150Gb/in² and 200Gb/in² (with longitudinal recording technology)
- 2010: Commercial drives have densities up to 667Gb/in²
- **↗** 2012: Seagate demos drive with 1 Tbit/in² density
 - With heat-assisted magnetic recording they use a laser to heat bits before writing
 - Each bit is ~12.7nm in length (a dozen atoms)

Memory Hierarchy – SSDs

Emergence of Solid State Disks (SSD)

Hard drive advantages?

7 Low cost per bits

Hard drive disadvantages?

- Very slow compared to main memory
- Fragile (ever dropped one?)
- Moving parts wear out
- Reductions in flash memory cost is opening another possibility: solid state drives (SSDs)
 - SSDs appear like hard drives to the computer, but they store data in non-volatile **flash memory** circuits
 - Flash is quirky! Physical limitations pose engineering challenges...

Flash Memory

- **Typical flash chips are built from dense arrays of NAND gates**
- Different from hard drives we can't read/write a single bit (or byte)
 - Reading or writing? Data must be read from an entire flash page (2kB-8kB)
 - Reading much faster than writing a page
 - It takes some time before the cell charge reaches a stable state
 - Erasing? An entire erasure block (32-128 pages) must be erased (set to all 1's) first before individual bits can be written (set to 0)
 - Erasing takes two orders of magnitude more time than reading

Flash-based Solid State Drives (SSDs)

Advantages

- Same block-addressable I/O interface as hard drives
- No mechanical latency
 - Access latency is independent of the access pattern
 - Compare this to hard drives
- Energy efficient (no disk to spin)
- Resistant to extreme shock, vibration, temperature, altitude
- Near-instant start-up time

Challenges

- Limited endurance and the need for wear leveling
- Very slow to erase blocks (needed before reprogramming)
 - **7** Erase-before-write
- Read/write asymmetry
 - Reads are faster than writes

Flash Translation Layer

Flash Translation Layer (FTL)

- Necessary for flash reliability and performance
- "Virtual" addresses seen by the OS and computer
- "Physical" addresses used by the flash memory

- Perform writes out-of-place
 - Amortize block erasures over many write operations
- オ Wear-leveling
 - Writing the same "virtual" address repeatedly won't write to the same physical flash location repeatedly!

